



ITELY HAIRFASHION is an Italian manufacturer of dynamic, dependable, and innovative hair color products. Our strength lies in color while offering a wide range of methods & solutions that protect the hair & scalp that enhance the natural brilliance of healthy hair.

ITELY HAIRFASHION provides authentic Italian ingredients, style, and a legacy of unparalleled tradition in every aspect of our family of premium brands. Our standards for performance and perfection are expressed through artistry on a global scale creating an elegant & sustainable Future of Beauty in the World.

#### **35 YEARS OF EXCELLENCE**

MADE IN ITALY. EXPERIENCED AROUND THE WORLD.

# AQUARELY

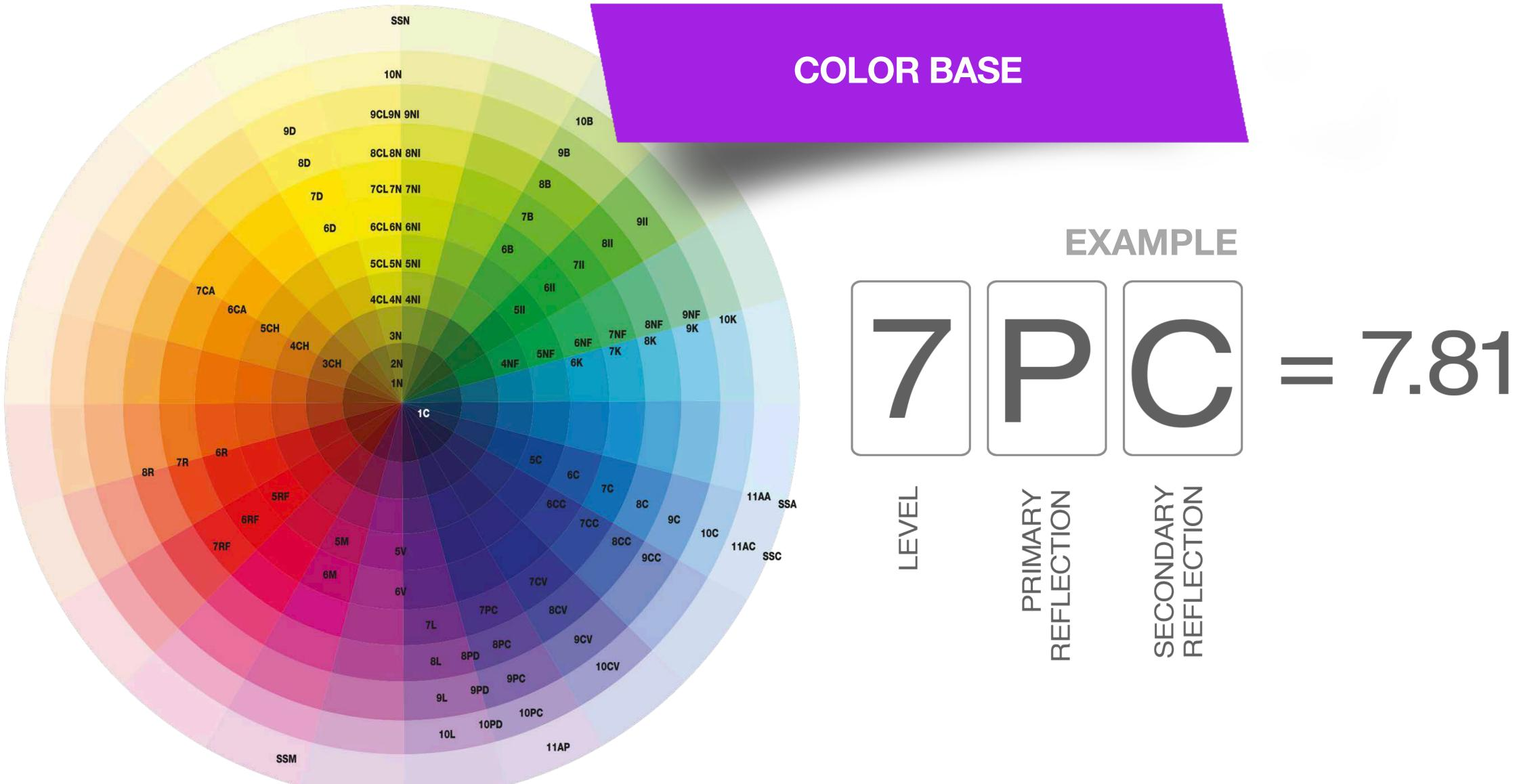






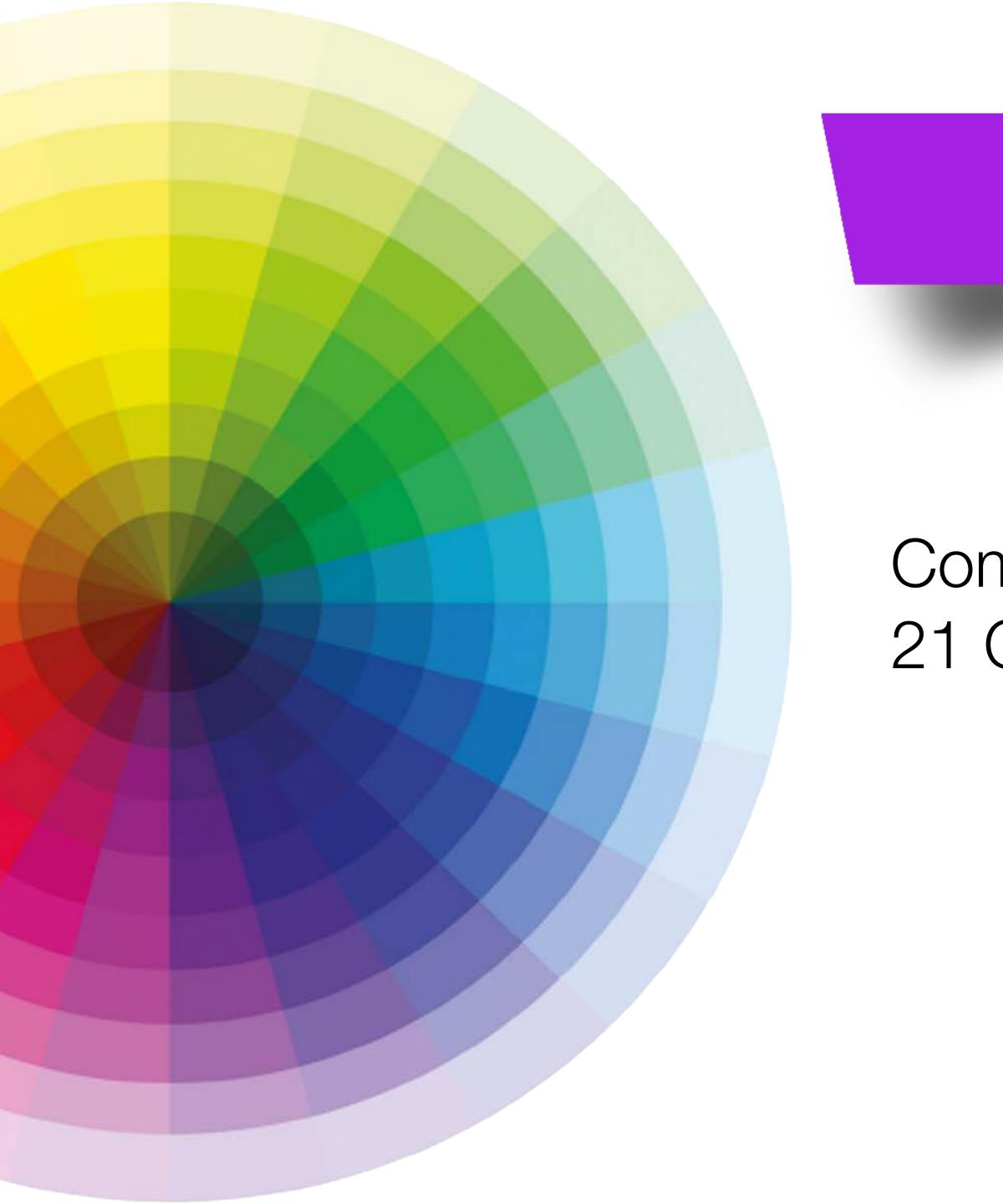












#### **NEW COLOR RANGE**

### Comprised of 95 Shades 21 Color Series



## 4 NATURAL SERIES


















The **Natural series** can be used mixed with all series to obtain maximum coverage of gray hair and a natural and vibrant reflection

The **Natural Intense series** can be used mixed with every series to decisively cover hard, thick and refractory white hair

The **Natural Cold series**: Use the Natural Cold series to obtain cool natural results. The NF series can be used alone to obtain 100% gray coverage. For resistant gray: formulate NF series with 50% cold reflective series (e.g. B, II, K, C, CC) for maximum coverage.

The Warm Natural series Use the Natural Warm series to obtain warm natural results. The CL series can be used alone to obtain 100% gray coverage. For resistant gray: formulate CL series with 50% warm reflective series (e.g. D, CA, CH, R, RF) for maximum coverage.

### **Natural series**



## **NEUTRA-TON SERIES**





### **NEUTRA-TON series**

**Smoky series** was created to counteract yellow-orange reflections and obtain grey/platinum effects.

Lavender series was pastel lilac effects.

**CV / .16** 

**PC / .81** 

PD / .83

**Ash Violet series** was created to contrast yellow-orange reflections and obtain neutral and cold effects

Ash Pearl series was created to contrast warm tones and obtain mother-of-pearl effects

**Pearl Gold series** was created to counteract yellow reflections and create pastel shades in peach tones.

Lavender series was created to contrast yellow reflections and obtain





### **NEUTRA-TON series**

The NEUTRA-TON series K (Smoky) - CV (Purple Ash) - PC (Pearl Ash) - L (Lavender) - PD (Pearl Gold) used after any bleaching service; they tone and allow you to obtain perfect blondes with pastel shades.

Recommended tone levels: 8 light blond, 9 very light blond, 10 ultra light blond.

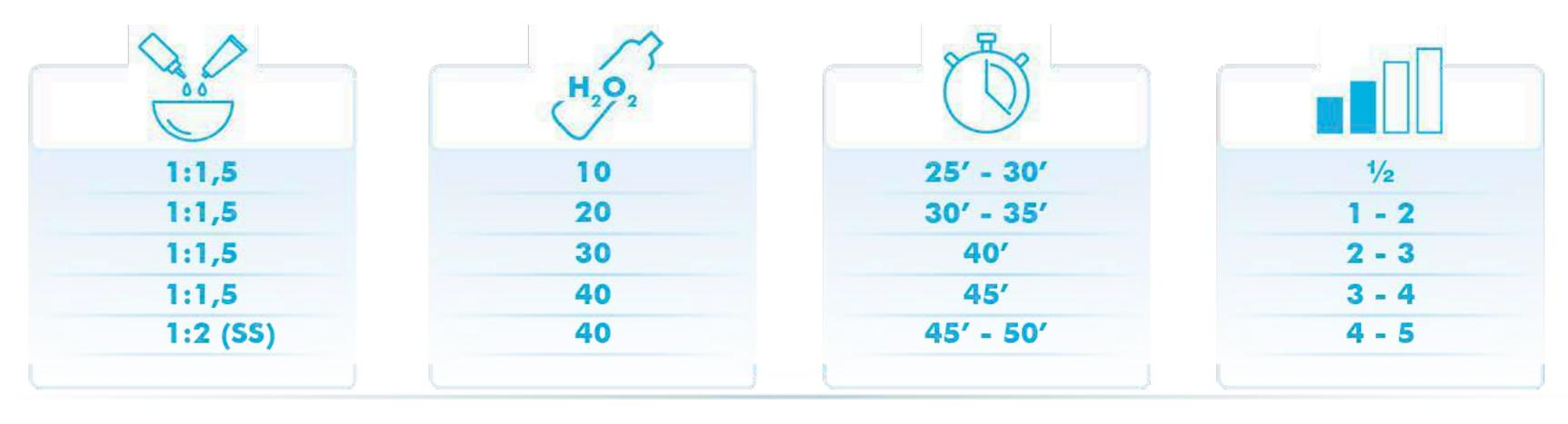
**If the NEUTRA-TON series is used as a regular color**: mix one part of AQUARELY with one and a half parts of OXILY 10-20-30-40 vol. (1:1.5). Processing time according to the hydrogen peroxide used.

**If the NEUTRA-TON series is used to neutralize and/or tone**: mix one part of AQUARELY with two parts of OXILY 5-10 vol. (1:2). Processing time: check visually.









### MIX 1:1,5


## Permanent color cream, with oxidation, with reduced ammonia content in a 100 ml tube.

The innovative AQUARELY formula guarantees: 100% gray coverage, up to 4 levels of lightening, Vegan formula and Vegan packaging, long-lasting color, luminosity and brilliance of the hair, respect and protection of the scalp, multi-sensory application experience, creamy and perfumed texture.



## TECHNOLOGICAL ADVANCEMENTS





EVERY shade of AQUARELY is formulated with the exclusive &-PLEX Bond Repair; A proven technology designed to restructure and protect the bonds broken or damaged during the service

PLEX Bond Repair also contains 7 precious vegetable oils and butters that strengthen, add shine and protect the hair during the service and after

No additional timing or change in developer required!
















## **BOND REPAIR**

COCOA butter Moisturizing, Anti-frizz, Nutrient.



ALMOND oil: Anti-age, Anti-inflammatory.

MANGO butter Antioxidant, Emollient.



AVOCADO oil: Moisturizing, Lenitive.

OLIVE oil: Reviving, Reinforcing.



SOYBEAN oil: Nourishing and Skin Protective.



COTTONSEED oil: Moisturizing and Nutrient.





- 7 precious vegetable oils and butters:
- Rebalance porosity in the hair from root to ends.
- Improves brightness and elasticity of hair
- Nourishes the hair to strengthen and improve overall hair health.
- Free radical protection for a more vibrant and longer lasting hair color.



• Improves strength, maintains volume & eliminates frizz.





#### **CRYSTALSPHERE TECHNOLOGY**

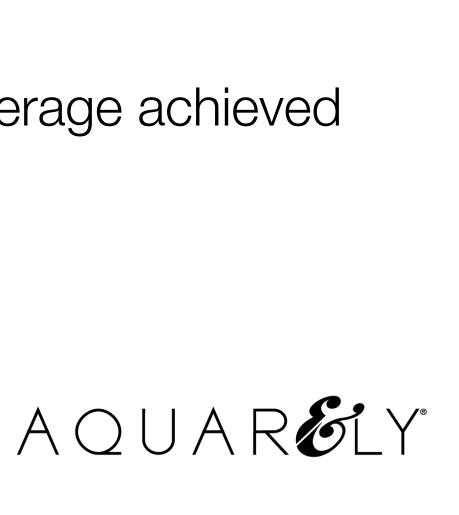
Crystalsphere is a microencapsulation technology optimizes cosmetic performance. It fixes on the hair surface even after rinsing and with its gradual release technologies, Chrystalsphere improves the absorption and the efficacy of active ingredients.





### LOW AMMONIA CONTENT

- Innovation and respect for scalp and hair is realized in AQUARELY:
- Permanent hair color contains 0.5 2.2% ammonia.
- Guaranteed and tested, flawless color deposition results
- Longevity maintained and 100% gray coverage achieved
- Application after Application....



A MOLAR formulation requires the formula to be balanced at the molar level. This means that the quantities of colorants that react with each other [present in the dye] are included in equal quantities.

This characteristic means that following the oxidation reaction between the dyes and hydrogen peroxide, we will not find any "residue" of dyes that have not had an active function inside the dye: leading to a brighter and more faithful color result.

At the cosmetic level we will have a safer product and a more effective action of the protective and conditioning active ingredients.

#### **MOLAR FORMULA**











### **BIODEGRADABLE FRAGRANCE**

The new BIODEGRADABLE fragrance provides coverage of ammonia for a great comfort for the colorist and a relaxing experience for the client during the color treatment.

The fragrance is perceived even after 1-2 shampoos.





#### **BIOMIMETIC EMULSION**

BIOMIMETIC emollient is obtained by extracting phyto-complexes from olive leaves, is completely derived from natural sources. It has a high refractive index and helps maintain the hair's shine.








AQUARELY is a 100% plant based vegan product and is certified VEGAN OK!

 No ingredients of animal origin • No animal testing of any kind • Packaging is also completely vegan



The design of the AQUARELY pack demonstrates our commitment in terms of sustainability. The packaging is 100% recyclable: aluminum tube, plastic cap and FSC paper case. With a view to constant improvement, we have also eliminated the leaflet by reporting all the warnings directly inside the box to further reduce paper waste.



#### **SUSTAINABILITY**













#### **1. Determine your client's Natural Level**

Refer to the Natural "N" Series Swatches on your AQUARELY Swatch Chart. Remember, you are determining only how light or dark the natural level is and not it's presence of warmth or ash tones.





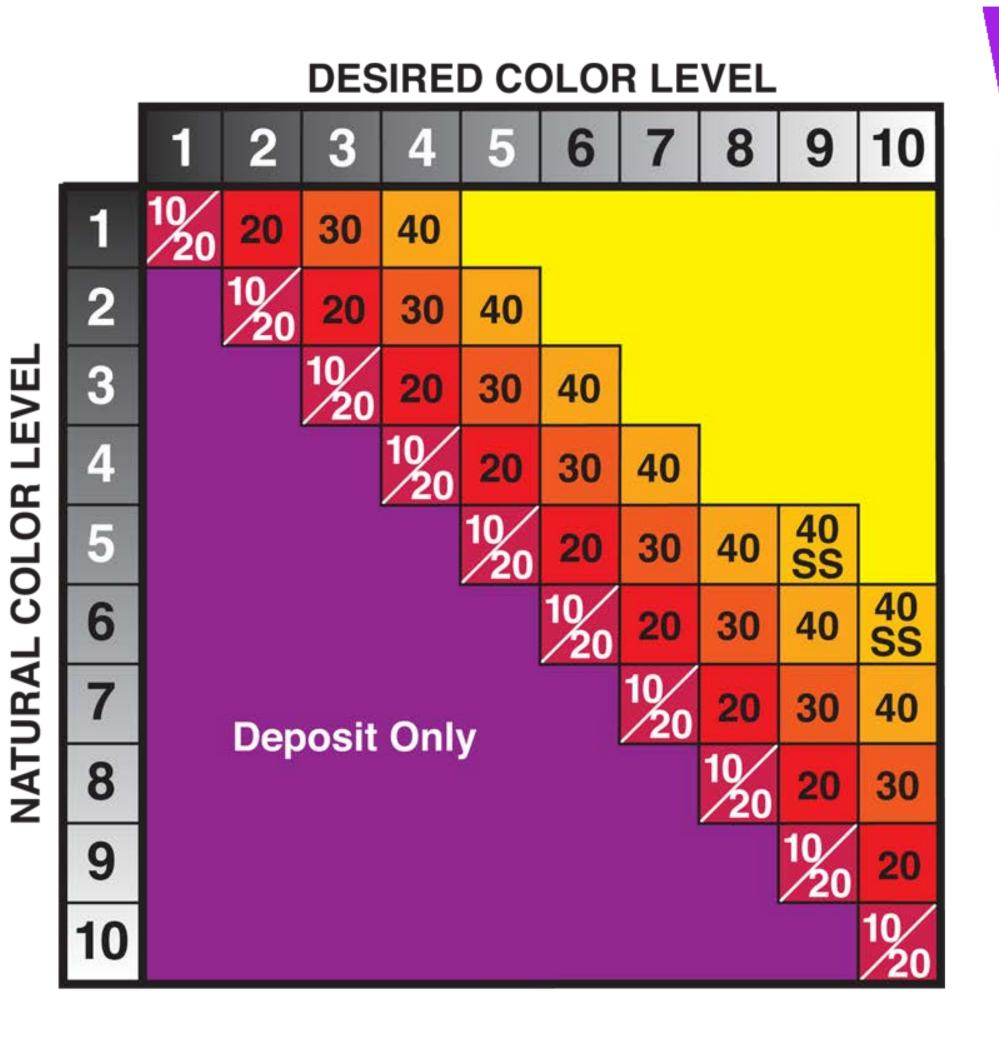
### 2. Choose the Desired Level

Do you wish to match or blend the natural level, lighten or go darker?

If your Natural or current level is not exact or between levels on the "N" Series Swatches, and your Desired Level requires lift, formulate by using the predominant darker level as a starting point. This will allow you to avoid unwanted warmth in the final result.







Now, refer to the Developer Usage Chart to determine the Developer required to achieve the deposit or levels of lightening you require. Simply follow the Natural Level on the side of the chart to the Desired Level on the top of the chart and follow to the point at which they intersect.

Use the volume of Developer recommended.



RESULT	AQUARELY	DEVELOPER	PROCESSING NO HEAT
TONE ON TONE	1 TUBE / 100 ml	150 ml - 10 Vol	20 min.
DEPOSIT ONLY	1 TUBE / 100 ml	150 ml - 20 Vol	30 min.
COVERAGE			
1 LEVEL	1 TUBE / 100 ml	150 ml - 20 Vol	30 min.
2 LEVEL	1 TUBE / 100 ml	150 ml - 30 Vol	40 min.
3 LEVEL	1 TUBE / 100 ml	150 ml - 40 Vol	50 min.
4 LEVELS + SS	1 TUBE / 100 ml	150 ml - 40 Vol	50 min.

AQUARELY WILL NOT OVER-PROCESS, SO THERE IS NO NEED TO WORRY OR RINSE THE PROCESSED SECTION BEFORE THE REMAINING SECTION IS FULLY PROCESSED

THEREFORE, IF YOU ARE USING 2 DIFFERENT VOLUMES IN 2 SEPARATE SECTIONS OF YOUR APPLICATION, PROCESS THE ENTIRE APPLICATION FOR THE PROCESSING TIME OF THE HIGHER VOLUME DEVELOPER.

#### FORMULATION

PROCESSING TIMES ARE INDICATED TO THE LEFT. PROCESSING GUIDELINES ARE EASY TO REMEMBER – JUST ADD 10 MINUTES TO YOUR DEVELOPER VOLUME NUMBER AND YOU'VE GOT IT RIGHT.







#### FORMULATION

3. Once you have determined your Desired Level and the proper Developer to use in your color formulation; **Refer to the AQUARELY Color Selection Chart** on the next page...



BASE	Red / Yellow / Blue	Double: Red / Yellow / Blue	Red / Yellow / Blue + Blue	Red / Yellow / Blue + Yellow	Blue	Double Blue	Green / Yellow	Double Green	Green / Blue	Yellow	Orange	Red	Violet	Red / Violet	Warm Brown / Yellow	Blue / Red	Warm Violet	Blue / Violet	Cool Violet	Designer Violet	
COLOR SERIES	(N) NATURAL	(NI) NATURAL INTENSE	(NF) COLD NATURALS	(CL) WARM NATURALS	(C) ASH	(CC) INTENSE ASH	(B) BEIGE	(II) INTENSE MATT	(K) SMOKY	(D) GOLDEN	(R) COPPER	(RF) INTENSE RED	(v) violet	(M) MAHOGANY	(CH/CA) CHOCOCARAMEL	(A) ARCTIC	(L) LAVENDER	(CV) VIOLET ASH	(PC) PEARL ASH	(PD) PEARL GOLD	
REFLECTION	.0	.00	.01	.03	.1	.11	.23	.22	.21	.3	.4	.5	.6	.56	.73	.08	.86	.16	.81	.83	
SS I SUPERLIGHT	SSN		SSA		SSC									SSM			SSL				SUPERLIGHT
11 ARCTIC			<b>11AA</b>		11AC											11 <b>A</b> P					ARCTIC
10 ULTRALIGHT BLONDE	10N				10C				10K								10L	10CV	10PC	10PD	PALE YELLOW
9 LIGHTEST BLONDE	9N	9NI	9NF	9CL	9C	9CC	9B	911	9K	9D							9L	9CV	9PC	9PD	YELLOW
8 LIGHT BLONDE	8N	8NI	8NF	8CL	8C	8CC	8B	811	8K	8D	8R						8L	8CV	8PC	8PD	YELLOW ORANGE
7 MEDIUM BLONDE	7N	7NI	7NF	7CL	7C	7CC	7B	711	7K	7D	7R	7RF			7CA		7L	7CV	7PC		ORANGE
6 DARK BLONDE	6N	6NI	6NF	6CL	6C	6CC	6B	611	6K	6D	6R	6RF	6V	6M	6CA						RED ORANGE
5 LIGHT BROWN	5N	5NI	5NF	5CL	5C			511				5RF	5V	5M	5CH						RED
4 MEDIUM BROWN	4N	4NI	4NF	4CL											4CH						RED VIOLET
3 DARK BROWN	3N														3CH						VIOLET
2 DARKEST BROWN	2N																				BLUE VIOLET
1 BLACK	1N				1C																BLUE
PRIMARY PERCENTAGES	25 30	30 30	20 60	40 20	20 70	10 18 80	20 40	36 50	40 41 19	65 <sup>10</sup> 25	20 80	5 10 85	65	10 10 80	20 40 40	35 45 20	15 35 50	20 50 30	30 60	25 25	
EFFECT	Natural	Intense Natural for very resistant hair	Natural, adds cool effect	Natural, adds warmth	Neutralizes red and orange	Neutralizes red / orange / yellow	Neutralizes yellow and gold	Neutralizes red / orange / yellow	Neutralizes red and orange	Adds gold / yellow	Adds copper / red	Add intense fire red	Adds violet tone	Adds mahogany / red tone	Adds caramel brown tones	Soft, cool, nordic blonde tones	Neutralizes yellow tones	Neutralizes yellow / orange tones	Neutralizes warm tones	Pastel peach shades	

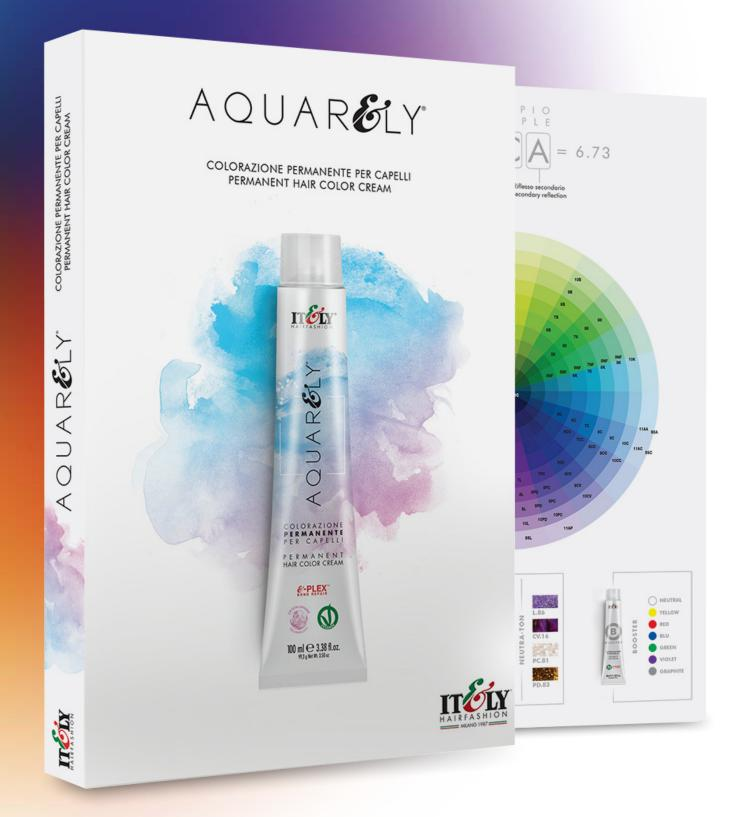


SS		
ARCTIC	11	
PALE YELLOW GIALLO CHIARO	10	
YELLOW GIALLO	9	NAT
YELLOW ORANGE GIALLO ARANCIO	8	URA
ORANGE ARANCIO	7	L CC
RED ORANGE ROSSO ARANCIO	6	DLOR
RED ROSSO	5	R CON
RED VIOLET ROSSO VIOLA	4	NTR
VIOLET VIOLA	3	IBUT
BLUE VIOLET BLU VIOLA	2	NOI.
BLUE BLU	1	2

First - Identify the Natural Color Contribution at that level. This is the underlying tonality that naturally occurs in all hair regardless of its degree of warmth or ash tones prior to applying permanent hair color.



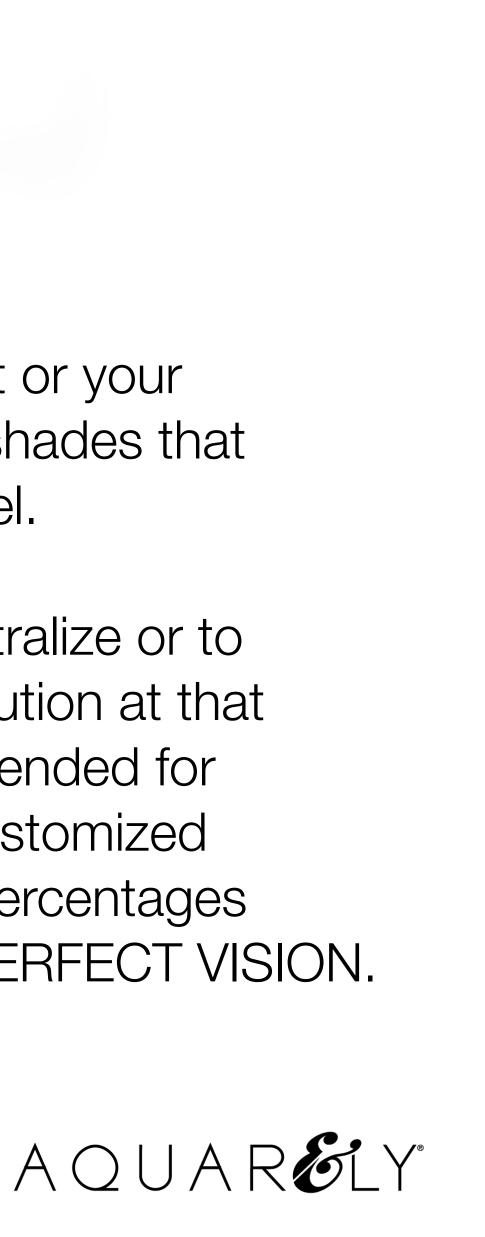




Second – Refer to the Color Selection Chart or your **AQUARELY Swatch Book** to identify the shades that are most suitable to use at your Desired level.

#### FORMULATION

Decide if your primary goal is to Refine/Neutralize or to Enhance/Intensify the Natural Color Contribution at that level. Choose the shade or shades recommended for that purpose and feel free to Create your customized and most creative formulas by adding the percentages of secondary Shades that will reflect your PERFECT VISION.





#### **FORMULATION FOR GRAY**

Ensure optimum 100% gray coverage; 1. Determine the percentage of gray. If the first thing you see when you look at the clients hair is gray, then they're more than 50% gray.

2. If gray percentage is 50% or more, 50% of your formulation should be an N, NF, or CL.

3. If the gray percentage is less than 50%, formulation adjustment is unnecessary.

#### **IF GRAY IS EXTREMELY RESISTANT;**

1. Mix and Apply color formula to area that you wish to color. This may be the entire head or regrowth only. 2. Place a plastic cap on the clients head and place client under a pre-heated dryer for 5-10 minutes. 3. Remove client from dryer and REMOVE PLASTIC CAP. 4. Allow client to process the ENTIRE RECOMMENDED PROCESSING TIME determined by the volume of the developer (See Developer Usage Chart) at ROOM TEMPERATURE.

Example; Formula is color + 20 volume Developer. Process 5-10 minutes under dryer + total recommended processing time of 30 minutes. Total processing time = 35 - 40 minutes


• If your desired end result is neutral or cool, use the Cool Natural NF series to balance your cooler shade. • If your desired end result is warm, use the Warm Natural CL series ensure intensity of warmth. • If your desired end result is neutral, use the N series.

• For resistant gray coverage, add 50% Natural Intense NI series to your formula.









#### MIXING

AQUARELY Cream is mixed (1:1.5) 1 part color to 1.5 parts developer.

• Squeeze the contents of the tube or tubes into your plastic mixing bowl • Blend the cream before adding developer Add Developer in parts for smoothest consistency